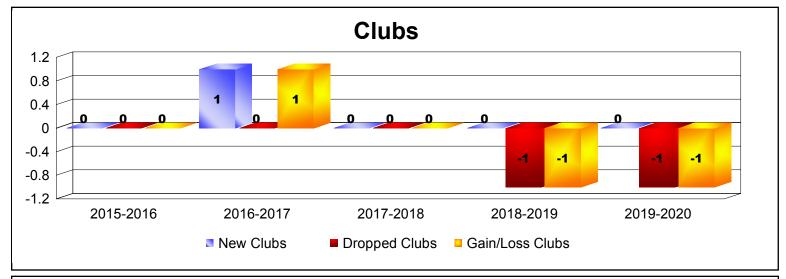
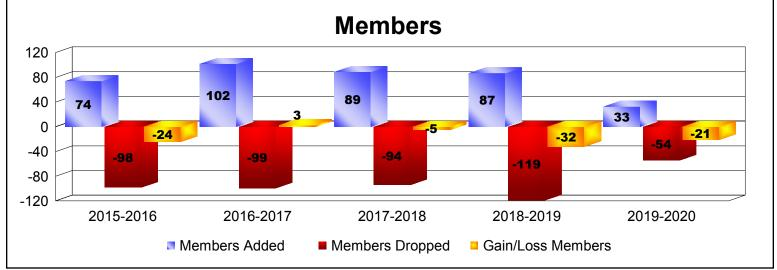
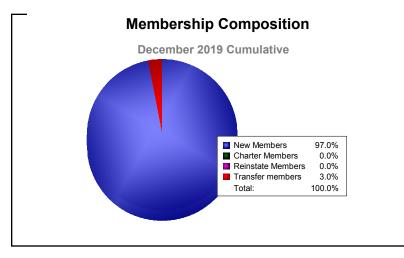
District 1110S

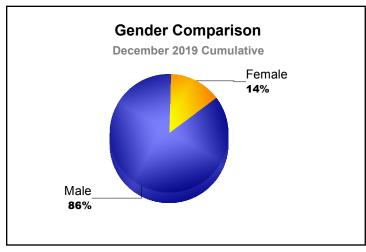
As of December 2019 Cumulative

Year	New Clubs	Dropped Clubs	Gain/ Loss Clubs	New Members	Charter Members	Reinstate Members	Transfer Members	Total Member Added	Total Members Dropped	Gain/ Loss Members
2015-2016	0	0	0	65	0	3	6	74	-98	-24
2016-2017	1	0	1	73	22	1	6	102	-99	3
2017-2018	0	0	0	78	0	3	8	89	-94	-5
2018-2019	0	-1	-1	78	0	2	7	87	-119	-32
2019-2020	0	-1	-1	32	0	0	1	33	-54	-21
Average	0	0	0	65	4	2	6	77	-93	-16









MBR0065 Page 1 of 1 1/6/2020 4:32:41AM